DOOR MOUNTED FOR SWINGING DOORS

Minimum and medium security.

10600 INSTITUTIONAL MORTISE LOCK

APPLICATION:

Designed for minimum and medium security areas where remote electric or local manual control of lever is desired. Door position switch and door closure are recommended. 204E power transfer hinge is required.

FUNCTION:

10600E FAIL SECURE – Lever unlocks when power is applied.

10600EP FAIL SAFE – Lever locks when power is applied.

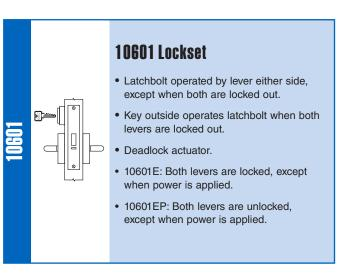
A variety of functions are available to meet job requirements. See function chart.

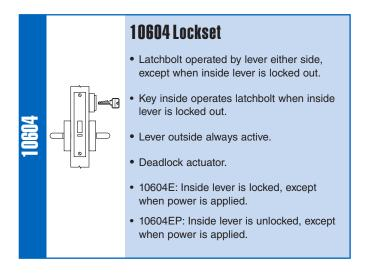
THIS LOCK IS NOT INTENDED FOR CELL APPLICATION.

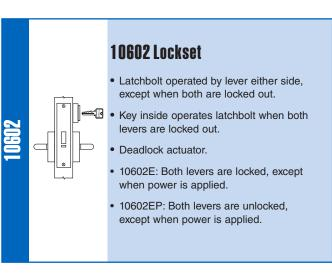


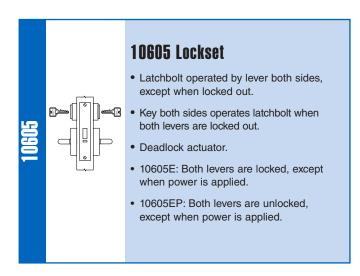
FUNCTIONS

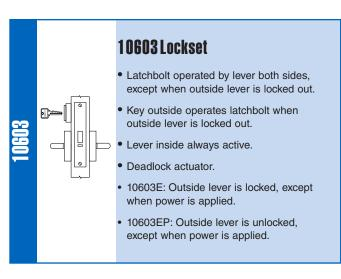
10600 INSTITUTIONAL MORTISE LOCK

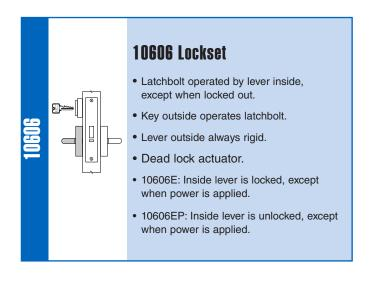








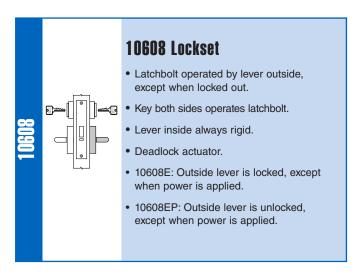


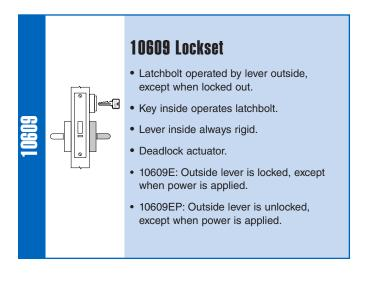


FUNCTIONS

10600 INSTITUTIONAL MORTISE LOCK

Latchbolt operated by inside lever, except when locked out. Key both sides operates latchbolt. Lever outside always rigid. Deadlock actuator. 10607E: Inside lever is locked, except when power is applied. 10607EP: Inside lever is unlocked, except when power is applied.







DOOR MOUNTED FOR **SWINGING DOORS**

Minimum and medium security.

STANDARD FEATURES:

- · Deadlock indication switch
- Lever handles
- Mogul cylinders
- Strike 500B with replaceable highperformance plastic insert in lip. Includes security fasteners
- Faceplate with security fasteners
- Mounting fasteners
- High security rose with security fasteners
- Finish US32D
- E=FAIL SECURE: Lever is locked when power is not applied.
- EP=FAIL SAFE: Lever is locked when power is applied.

When ordering, add suffix "E" or "EP" to lock function number.

OPTIONAL FEATURES:

- BUILDER'S HARDWARE CYLINDER(S) -Specify "BHC."
- LEVER: Specify "L."
- STRIKE WITH DUST BOX -Specify "500C."
- STRIKE WITH INDICATION -Specify "500CL."

BOLT STRIKE OPTIONS -

(Must be specified separately):

- 500C Bolt strike with dust box
- 500CL Bolt strike with switch

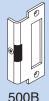
NOTE: All bolt strikes are supplied with security fasteners.

HOW TO ORDER:

Specify:

- 1. Quantity
- 2. Swing chart number (handing)
- 3. Function
- 4. Cylinder type
- 5. Strike type
 - 6. Lever requirements
 - 7. Key code instructions
 - 8. Specify 1-3/4" or 2" door.

BOLT STRIKES



View 1





500B View 2

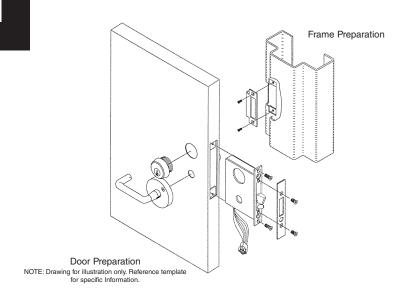


500C

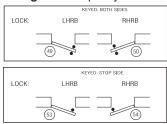


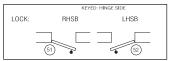
500CL

10600 INSTITUTIONAL MORTISE LOCK



Swing Chart: Specify circled swing number when ordering.





TECHNICAL DATA:

- STANDARD FINISH: US32D
- COVER: 7 gauge steel
- CASE: 7 gauge steel
- STRIKE: 10 gauge stainless steel only
- FACE PLATE: 16 gauge stainless steel
- LATCHBOLT: Cast stainless steel
- **DEADLOCK ACTUATOR:** Stainless steel
- LEVER HANDLES: Stainless steel
- LATCHBOLT SIZE: 1-1/8" H x 3/4" TK

- . KEY CYLINDER: Mogul or builder's
- · LOCK WEIGHT: 20 LBS.
- LATCHBOLT THROW: 3/4"
- ELECTRIC: 24V DC, 0.3 AMP
- FITS ANSI DOOR PREP. A115.1
- Listed for use on three-hour fire doors.
- ASTM F 1577 Certified Impact Test-Grade 1

